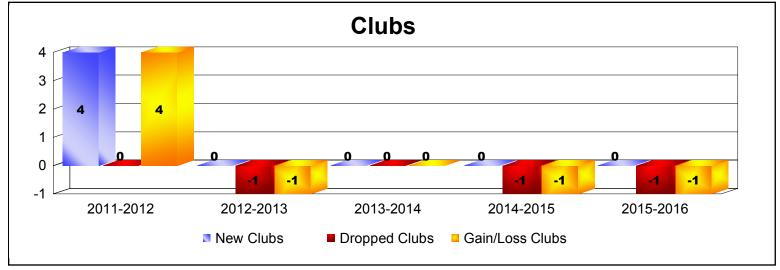
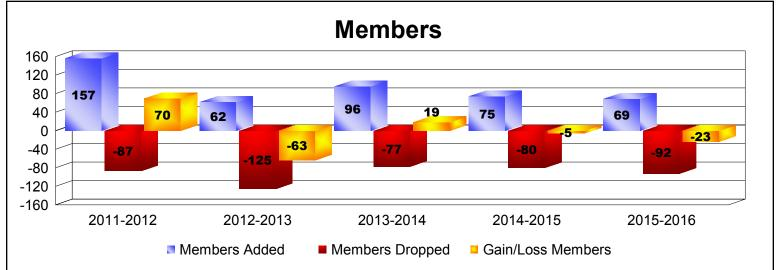
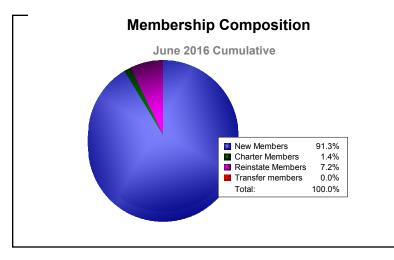
District S 1

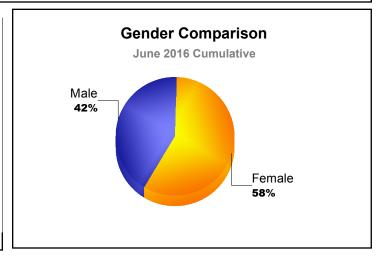
As of June 2016 Cumulative

Year	New Clubs	Dropped Clubs	Gain/ Loss Clubs	New Members	Charter Members	Reinstate Members	Transfer Members	Total Member Added	Total Members Dropped	Gain/ Loss Members
2011-2012	4	0	4	40	107	8	2	157	-87	70
2012-2013	0	-1	-1	56	0	5	1	62	-125	-63
2013-2014	0	0	0	85	2	9	0	96	-77	19
2014-2015	0	-1	-1	69	0	4	2	75	-80	-5
2015-2016	0	-1	-1	63	1	5	0	69	-92	-23
Average	1	-1	0	63	22	6	1	92	-92	0









MBR0065 Page 1 of 1 9/15/2016 10:46:45AM